

Washington State Summary Elger Bay Elementary





360.629.1290

Enrollment*

340



2%

English Learners 38%

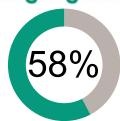
Low Income

Student Performance*

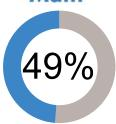
How are we doing getting students to their learning goals?



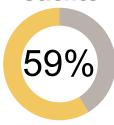
English Language Arts



Math



Science



Met grade level standards on state administered tests

How engaged are our students?



81%



47%



54%

Have Regular Attendance

Have High English Language Arts Growth Have High Math Growth

About Our Teachers and Classrooms



22

82%

13.7

Number of Teachers

Have Master's Degree or Higher Average Years Experience



14.7

Number of Students per Teacher

Finances

How much money do we spend on each student?

\$11,765



Staff Salary & Benefits

\$1,419

Non-Personnel Costs

All information is for the 2017-18 school year, unless marked with an * to indicate 2018-19. To see more from the Washington State Report Card, visit WashingtonStateReportCard.OSPI.k12.wa.us/ReportCard/ViewSchoolOrDistrict/102670

If you have questions or comments, contact ReportCardRedesign@k12.wa.us

